

## Designed for wine lovers, by wine lovers.

Great wines are crafted with an obsession for quality at each step of the production process. Serious collectors, sommeliers and merchants know how important it is to preserve that quality during long-term cellaring.

They also know that Vintec climate-controlled cellars are the most reliable tools for ensuring their collections are protected.

Created to meet standards of excellence born from a love of wine, they recreate the ideal storage conditions found only in the best natural underground cellars.

Whether you have dusty cases under your stairs or an investment-grade collection, Vintec has the range of capacities and styles to ensure your wine can be enjoyed at its best for many years to come.



#### Why choose Vintec?

01.00

0000

0000

0.00

00000

0000

0.0

000

000

00 0

0000

(O.

600 CD

e() .,

**500** 

000

0.0.

000

0 6

900

000

200

---0

#### Wine cellars are our specialty

In fact, that is all we do. Being intimately connected to the wine industry and focussed solely on wine cabinets for over two decades, we have developed the largest and most advanced range to suit all wine storage requirements.

#### The Vintec

All Vintec wine cellars have been tested to ensure they function in Australian and New Zealand climates. Covered by a two year warranty, our cellars bear unique identification numbers that allow their origin and authenticity to be traced. They are also backed by dedicated phone support teams in Sydney and Auckland, as well as a national network of service specialists.

#### We care about your collection

Our highest priority is to offer the best and safest storage solution for your wine. For instance, all our cellars have dark interiors and dim UV-free lighting, instead of white interiors and bright lights. Why? Because it's important to keep your wine in a dark storage area.

#### Become a member of the Vintec Club

The Vintec Club is a private club for owners of Vintec wine cellars, offering exclusive benefits around wine. It's also a broader community for all wine lovers who enjoy learning and connecting with other like-minded wine lovers. Joining the club as a 'Guest' is free. To become a 'Member', you need to own and register a Vintec wine cellar.

Find out more on page 44.

Photo: 5x V190SG2E-BK installed at Rockpool, Sydney

0000

(1)000

0(000

## The Vintec story

## VINTEC

Vintec is recognised across Australia and the Asia-Pacific region as the benchmark for wine preservation solutions.

We offer precision tools for cellaring and serving that are coveted by enthusiastic collectors, sophisticated entertainers and industry professionals alike.

We are deeply passionate about wine, and believe that correct temperature control can unlock a whole new level of enjoyment and satisfaction for your wine experience.







#### Heritage

The Vintec brand was created in 2000 by two entrepreneurial French wine-lovers. They leveraged the ideal storage conditions found their previous experience with luxury wine cabinets to collaborate with Danish designers and manufacturers to introduce a range of stylish, functional and accessible wine preservation systems.

#### **Products**

Born from a passion for wine, our products are designed to recreate in the best natural underground cellars - to meet the exacting standards of wine professionals and needs of discerning wine

#### Knowledge

We offer wine expertise without the ego, to guide you along your wine journey and provide you with knowledge and confidence to appreciate your wine at its best.

As wine lovers, we know first-hand how important your wine collection is to you. This is why we have spent over 20 years building our range on five core pillars of preservation.







#### Pillar 1:

#### Stable temperature

Vintec wine cabinets are specially designed to maintain a constant temperature to preserve your wines, keeping them at their best and allowing them to mature steadily.

- Insulated side panels
- Double / triple-glazed doors

#### Pillar 2:

#### **Humidity**

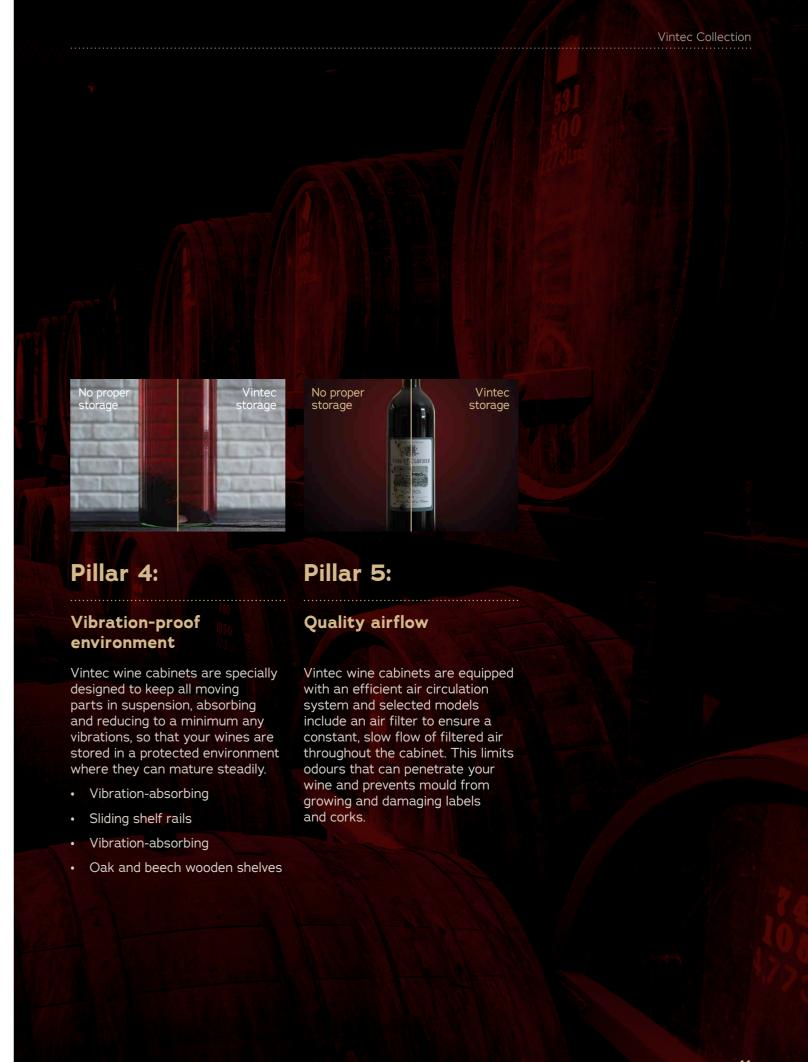
Vintec wine cabinets are specially designed to maintain a higher humidity than a standard refrigerator to preserve corks and prevent your wine from oxidising while cellaring.

#### Pillar 3:

#### UV-proof dark storage area

Vintec wine cabinets are specially designed to prevent UV light from affecting your wine.

- UV-resistant tinted and insulated glass doors
- · Dark interiors
- · Double / triple-glazed doors
- UV-free LED lighting



#### **Features**

#### Why a wine cabinet instead of a fridge?

Traditional refrigerators generate intense cold and remove ambient humidity. They denature your wines and dry out corks.

Vintec wine cabinets are designed specifically for the preservation and maturation of your wines.

Our wine cabinets maintain a stable temperature to keep your wine in perfect cellaring conditions. This is thanks to triple glazed glass, fully insulated cabinet panels and interactions between a compressor and thermostat. (Features may vary by model).

Selected models incorporate a winter heating function. In low ambient temperatures it gently warms the cabinet to ensure a constant year round temperature is maintained.

#### Caring for the environment as well as your wine

Vintec climate-controlled wine cabinets are equipped with energy-efficient R600a refrigerant gas, which has zero ozone-depleting properties.

The switch to R600a is part of a series of initiatives that Vintec has undertaken in order to limit our carbon footprint and to preserve the environment.

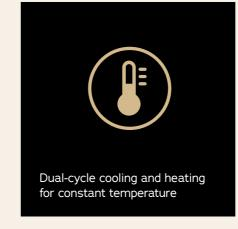


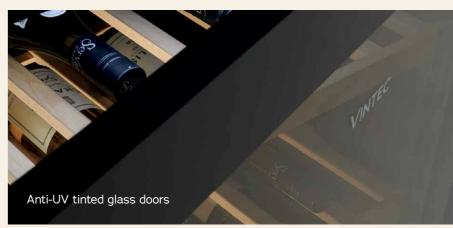












\*Features/images vary by model.

#### Selecting your wine cellar

#### Capacity

**Underbench** Wine Cellars 20 - 50 bottles

Tall Wine Cellars 100 - 300 bottles



**Beverage Centres** 40 - 250 beer bottles

Capacities expressed are based on that achieved in our testing using standard 750ml Bordeaux style wine bottles (see page 54 for dimensions) or 330ml beer bottles. Our cellars can accommodate other shapes and sizes of bottles, however their inclusion will affect overall maximum capacity.



Walk-in Cellars



**Easy =** capacity that can be reached with all supplied shelves installed and with a maximum of 4 - 5 levels of stacking per shelf.

Max = maximum capacity that can be reached. For some models, reaching this capacity requires using less shelves than supplied.

#### Design

Vintec wine cellars are available in 2 stylish finishes to suit your décor.



Stainless Steel



Borderless Black Glass

#### **Function**



#### Single Zone

Since all wines - reds, whites and Champagne - cellar at the same temperature (12° - 14°C), a Single Zone cellar is ideal for conveniently storing and cellaring all your wines. Alternatively, a Single Zone cellar can be used to serve wines at optimal drinking temperatures: either 6° - 8° for white, or 16° - 18° for red.



#### **Dual Zone**

A Dual Zone cellar is ideal for keeping both reds and whites at optimal respective drinking temperatures. Set one compartment at 6° - 8°C for whites and Champagne, and the other at 16° - 18° for reds. Alternatively, one compartment can be set at a serving temperature and the other at 12° - 14° for cellaring.



#### Multi Temp

Vintec's versatile Multi Temp technology is designed for serving different styles or varietals at their optimal individual drinking temperatures. For instance, setting the bottom at 6°C and the top at 18° generates a temperature gradient throughout the cellar allowing you to keep several different varietals all stored at their optimal drinking temperatures.



#### Underbench Wine Cellars

Vintec Collection Underbench Wine Cellar



#### Single Zone Wine Cellars

Wine cabinets for cellaring all varieties (set at 12° - 14°C).

#### 50 Bottle capacity cellars

Underbench or freestanding



Max: 50 Easy: 40

VWS050SBB



Triple glazed door with anti-UV glass

Adjustable wooden shelves

(🖺) Security lock

Reversible door

Digital temperature display

LED internal lighting

VWS050SSB



Triple glazed door with anti-UV glass

Adjustable wooden shelves

Security lock

Reversible door

Digital temperature display

LED internal lighting

35 Bottle capacity cellars

Freestanding only



Max: 35 Easy: 28

VWS035SBB



VWS035SSB



20 Bottle capacity cellar

Underbench / freestanding



Max: 20 Easy: 18

VWSO2OSBB



- FREESTANDING ONLY
- Triple glazed door with anti-UV glass
- Adjustable wooden shelves
- Reversible door
- Digital temperature
- LED internal lighting

- FREESTANDING ONLY
- Triple glazed door with anti-UV glass
- Adjustable wooden shelves
- Reversible door
- Digital temperature display
- LED internal lighting

- Triple glazed door with anti-UV glass
- Adjustable wooden shelves
- Security lock
- Reversible door
- Digital temperature display

19

LED internal lighting



#### **Dual Zone** Wine Cellars

A serving cabinet for white (set upper chamber at 6°C-8°C) and red (set lower chamber at 16°C-18°C). Temperature range of upper chamber is 6°C-12°C and lower chamber 12°C-18°C so both chambers can be set to 12 cellaring temperature.

#### 50 Bottle capacity wine cellars

Underbench or freestanding



Max: 50 Easy: 40

#### VWD050SBB



- Triple glazed door with anti-UV glass
- Two separate chambers
- Adjustable wooden shelves
- Security lock
- Reversible door
- (12°) Digital temperature display
- LED internal lighting
- Winter function (heating system)

#### VWD050SSB



- Triple glazed door with anti-UV glass
- Two separate chambers
- Adjustable wooden shelves
- Security lock
- Reversible door
- (i2°) Digital temperature display
- LED internal lighting
- Winter function (heating system)





100 - 250

Our Beverage Centres offer the perfect solution for storing Champagne, white wine, beer and soft drinks, ready for serving.

## **Beverage Centres**







#### Single Zone Beverage Centres

Perfect for entertaining, the Beverage Centre keeps beer cold at 2° - 5°C and chills white wines and Champagne for serving.

#### 260 beer bottle capacity beverage centre

Slot-in or freestanding



Max: 260 Easy: 200

#### V190BVC-BK



- Double glazed door with anti-UV glass
- Adjustable shelves
- Security lock
- (¡¿°) Digital temperature display
- LED internal lighting
- Audio and visual alarm

#### 100 beer bottle capacity beverage centre

Underbench or freestanding



Max: 100 Easy: 70

#### VBS050SBB



- Triple glazed door with anti-UV glass
- Adjustable shelves
- Security lock
- Reversible door
- Digital temperature display
- LED internal lighting

#### VBS050SSB



- Triple glazed door with anti-UV glass
- Adjustable shelves
- Security lock
- Reversible door
- (२°) Digital temperature display
- LED internal lighting

#### 40 beer bottle capacity beverage centre

Underbench or freestanding



Max: 48 Easy: 35

VBS020SBB



- Triple glazed door with anti-UV glass
- Adjustable shelves
- Security lock
- Reversible door
- (२°) Digital temperature display
- LED internal lighting





#### Tall Wine Cellars

Vintec Collection Premium Wine Cellar



#### Premium Multi-Temp Wine Cellars

Multi Temp cellars can either be used with a consistent temperature of 12° - 14°C throughout for cellaring, or with a temperature gradient from top to bottom for serving different styles/varietals at their optimal specific drinking temperature.

Premium models feature stylish matt glass finish, inverter compressor, touch controls and oak shelves with anodised metal trim to securely cradle your precious wine. Available in 2 sizes with configurations for maximum capacity and easy access to suit your individual needs.



Max: 180 Easy: 150



Max: 306 Easy: 210



Max: 126 Easy: 110



Max: 198 Easy: 130

VWM306PBA

VWM306SBA





- Double glazed door with anti-UV glass
- Fully extendable American Oak telescopic shelving
- Security lock
- Digital temperature display with touch controls
- (() Inverter compressor
- Premium strip LED lighting
- (•) Audio and visual alarm
- (III) Winter function (heating system)
- (iii) Sabbath mode



- Double glazed door with anti-UV glass
- Fixed American Oak shelving for optimum capacity
- (a) Security lock
- Digital temperature display with touch controls
- () Inverter compressor
- Premium strip LED lighting
- Audio and visual alarm
- Winter function (heating system)
- (iii) Sabbath mode

VWM198PBA

VWM198SBA





- Double glazed door with anti-UV glass
- Fully extendable telescopic American Oak shelving
- (a) Security lock
- Digital temperature display with touch controls
- ()) Inverter compressor
- Premium strip LED lighting
- Audio and visual alarm
- ( Winter function (heating system)
- (iii) Sabbath mode



- Double glazed door with anti-UV glass
- Fixed American Oak shelving for optimum capacity
- Security lock
- Digital temperature display with touch controls
- (()) Inverter compressor
- ( Premium strip LED lighting
- Audio and visual alarm
- Winter function (heating system)
- (iiii) Sabbath mode

Vintec Collection Premium Wine Cellar



#### Multi-Temp Wine Cellars

Multi Temp cellars can either be used with a consistent temperature of 12° - 14°C throughout for cellaring, or with a temperature gradient from top to bottom for serving different styles/varietals at their optimal specific drinking temperature.



Max: 198 Easy: 130

V190SG2E-BK



- Double glazed door with anti-UV glass
- (1117) Solid Beechwood adjustable shelving
- Security lock
- (12°) Digital temperature display with touch controls
- LED internal lighting
- Audio and visual alarm
- (III) Winter function (heating system)



Max: 148

VWM148SBA



- Double glazed door with anti-UV glass
- Solid Beechwood adjustable shelving
- Security lock
- (12°) Digital temperature display with touch controls
- LED internal lighting
- Audio and visual alarm
- Winter function (heating system)



#### Single Zone Wine Cellars

Wine cellars for cellaring all varieties (set at 12° - 14°C), or serving either white/Champagne (6° - 8°) or red (16° - 18°).



Max: 170 Easy: 155



Max: 130 Easy: 110

VWS170SSB

VWS130SSB



- Triple glazed door with anti-UV glass
- Slide-out wooden shelves
- ( Security lock
- Reversible door
- (12°) Digital temperature display
- (a) LED internal lighting
- (IIII) Winter function (heating system)



- (1) Triple glazed door with anti-UV glass
- Slide-out wooden shelves
- Security lock
- Reversible door
- (12°) Digital temperature display
- (a) LED internal lighting
- (III) Winter function (heating system)



•••

..0

0

O

600 - 4000

The environmental simulation of an underground cave. Not only does it recreate the ideal storage conditions for large collections, but true connoisseurs will discover the unique feeling of physically walking into their own treasured cellar.

#### Walk-in Cellars



#### **Espace**

The Espace is the ultimate in luxurious convenience for the serious collector or industry professional. The unit can be built-in or freestanding, is delivered as a flat-pack and can be disassembled if you move to a new home or premises. Extension packs can be added if your collection grows, while sliding shelving and an impact-cushioning floor complete the package.



Max: 1000

#### ESPACE1000-KIT



- Double glazed door with anti-UV glass
- Sliding and lockable shelving
- Winter function (heating system)
- Security lock
- (12°) Digital temperature display

#### Extension packs:


Increase your capacity in 500 bottle increments, up to a maximum of 4000 bottles. Packs include cabinet extension panels and additional shelving.



Max: 1500 ESPACE1500-KIT Max: 2000 ESPACE2000-KIT ESPACE2500-KIT Max: 2500 ESPACE3000-KIT Max: 3000 ESPACE3500-KIT Max: 3500 ESPACE4000-KIT Max: 4000











#### Cavivision

Cavivision combines the elegance of a showcase to present your treasured collection with the luxury of a walk-in cellar. The unit can be built-in or freestanding, is delivered as a flat-pack and can be disassembled if you move to a new home or premises. Sturdy shelving and an impact-cushioning floor complete the package.



Max: 600

#### CAVIVISION



- Double glazed door with anti-UV glass
- Security lock
- (12°) Digital temperature display
- Shelf-mounted LED display lights
- 24 fixed wooden shelves









#### Concierge



#### **Private Tastings**



#### Club Expert

Members of the Vintec Club have access to a dedicated Concierge service for cellar management tips, service requests, benefit enquiries and tastings bookings.

Members of the Vintec Club receive exclusive invitations to unique wine experiences and intimate dinners in the company of celebrated winemakers from around the world, in a family-like and relaxed atmosphere. These private events are subsidised to bring members exceptional experiences at nominal prices.

Peter Bourne is synonymous with enthusiasm and passion for all things vinous. He's a wine educator and wine judge, who also writes for *Gourmet Traveller Wine* and *Qantas Magazine*. Members are encouraged to take advantage of his expertise via Q&A, as well as his regular feature columns at vintecclub.com

#### Other member benefits from VC partners:





THE SCOTCH MALT WHISKY SOCIETY

Ongoing 20% VIP discount on Riedel glassware, decanters and accessories, with free nationwide shipping on purchases over \$100. Lifetime membership, your own Personal Fine Wine Broker, a \$100 voucher\* to spend on fine wine and access to the Langton's Auction & Exchange platforms. A complimentary dram of a unique SMWS whisky at our Vintec Club Private Tastings, plus a \$50 gift voucher on first purchase via SMWS's website.





\* min. spend required

Vintec Collection The Vintec Clui

#### VINTEC CLUB

PRIVATE TASTINGS



























#### **FEATURED BRANDS:**





RAPE 👯 VARIETAL SPECIFIC<sup>®</sup>

Professor Claus J. Riedel was the first to recognise that the bouqet and balance of wines are affected by the shape of the glass. Riedel is now recognised worldwide for designing and producing the highest quality glassware for the enjoyment of wine.





Legnoart was born out of love and passion for wood and beauty. After almost seventy years, Legnoart is among the major Italian companies in the household, kitchen and cellar furniture design business, and is distributed in over 52 countries.



#### ÜIIO

Üllo is a revolutionary wine purifier that restores the natural taste of wine with Selective Sulfite Capture™ filter technology. Breathe life into reds, or maintain the balance of whites. Twist the aerator on or off to suit your preference.





#### 1. Configure

Create a virtual replica of your wine cellar(s) with great precision. Vintec Cellar owners can automatically import the model and configuration of their registered cellars on the Vintec Club website to OENO.



#### 2. Scan & Explore

Snap a photo of a wine bottle label to automatically identify and retrieve all information about the wine – including grape varietals, vintage, ratings and more - powered by Vivino.

Get recommendations for more than 300 different wine regional styles and varietals, to help you enjoy your wines at their best - serving temperatures, aging potential, aeration and glassware to use.



#### 3. Store

Keep track of which wines they have and where they are located exactly in your cellar(s). Manage your collection by adding multiple bottles at once, move them around and drink them as you wish.



#### 4. Taste

Get recommendations on pairings and what to drink from your cellar.

The "What to drink?" tool provides recommendations on which wines from your collection you should drink based on food pairings, grape varietals, countries or wine ratings. It helps you browse through your collections and quickly find the best bottle to open for occasion.



#### 5. Order & Restock

Order, restock and build your wine collection through our unique integration with Vivino Market - users will be directed to Vivino Market whenever they wish to buy or restock (coming soon).



#### Available for all Wine Lovers

OENO by Vintec is a free app. It is available for download from the App Store (iOS) and Google Play (Android).

The app has been released in Australia, New Zealand, Singapore and the United States. Soon we will be releasing it in new countries - stay tuned!





#### Technical Guidelines

Vintec Collection Technical Guidelines

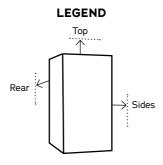
#### **Ventilation**

All Vintec cellars are equipped with compressors that generate heat and therefore require a minimum ventilation gap when building them into cabinetry, or positioning them under benches or adjacent to other appliances. The diagrams on these pages are a guide to assist purchasing selection, but detailed, model-specific ventilation requirements

should be obtained from our website at **vintec.com** prior to installation. A ventilation grill must be installed for any cabinet built under bench or into cabinetry.

#### Outdoor/alfresco use

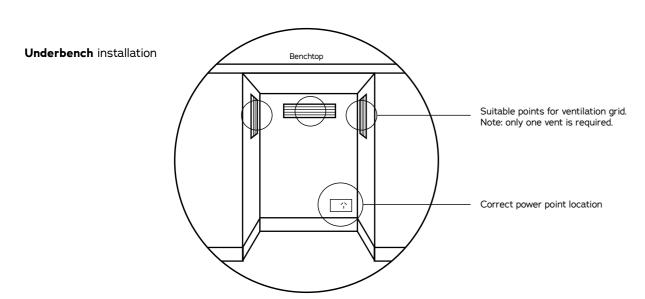
Units being installed in outdoor/ alfresco areas must be kept out of direct sunlight and away from rain.



Illustrations not to scale.
All dimensions in millimetres.

## VBS/VWS020 models VWS035 models VBS/VWD/VWS050 models 30 30 10 - 30\* 200+ 30 10 - 30\*

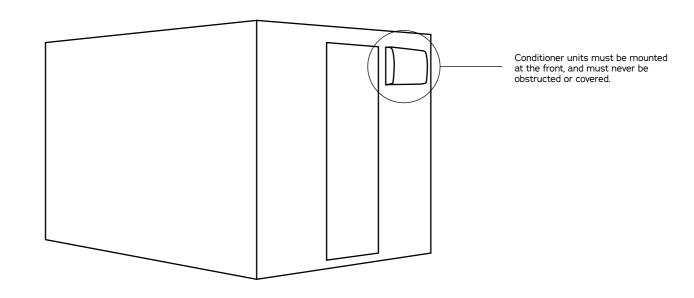
\* Extra space is recommended on the opening edge/top for easy finger grip access, as well as on the hinge side to allow doors to open wide enough for shelves to slide out.



# Note: If a vertical vent space (Vx) of 100mm is provided, then a minimum top ventilation gap (Tx) of 50mm is sufficient, but otherwise minimum Tx of 100mm is required.

 $^{\star}$  Extra space is recommended on the opening edge/top for easy finger grip access, as well as on the hinge side to allow doors to open wide enough for shelves to slide out.

#### Walk-in Cellar models



Vintec Collection

Technical Guidelines

#### Capacity and shelf stacking

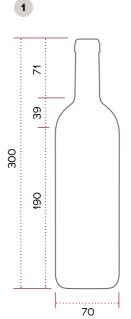
#### Different shapes and sizes

This brochure makes reference to the 'standard Bordeaux style bottle' when specifying capacity. The dimensions and proportions of this bottle shape are shown at 1. However, wine producers use a huge range of different bottle shapes and sizes, some of which are shown at 2.


Bottle shape variety should be considered when selecting the appropriate Vintec cabinet in which to house your precious collection, since shelf height and adjustability varies across the product range.

Please also be aware that some bottles will not fit opposite each other on the same shelf and this may affect capacity. You may need to lay the bottles opposite more suitably shaped bottles.

Maximum capacity is based on our testing using standard 750ml Bordeaux style wine bottles. Our cellars can accommodate other shapes and sizes of bottles however this will result in a reduction in maximum capacity.



Standard Bordeaux style bottle dimensions



NOTE: Illustrations not to scale.
All dimensions in millimetres.

#### Stacking for ageing

When filling your cabinet, we suggest stacking the bottles you wish to cellar and mature at the back of the shelves, and the wines you wish to consume in the short-term at the front (see below).



Shelf top view




Shelf front view

#### Stacking for accessibility

When stacking bottles, it is practical to keep bottles from the same case together. See diagrams below, in which bottles from the same case are represented by the same colours.

Vertically stacking same-case bottles enables safe and easy access to all your different wines.



Shelf top view



Shelf front view

NOTE: Images are illustrative only and will vary with bottle style and model.

### Cellaring and serving temperatures

Although all wines – reds, whites and Champagnes – should be cellared at the same temperature, different wines have different ideal serving temperatures. Cellar and serve your wines according to the chart below in order to always enjoy your wines at their best.



Vintec Collection

Technical Guidelines

#### **Detailed specifications**

#### **Underbench Wine Cellars**

	VWSO2OSBB	VWSO35SBB	VWS035SSB	VWS050SSB	VWS050SBB	VWDO5OSSB	VWDO5OSBB
Bottle capacity*	20	35	35	50	50	50	50
Primary function	Cellar red & white	Zone 1: Serve red Zone 2: Serve white	Zone 1: Serve red Zone 2: Serve white				
Alternate function	Serve red or white	Zone 1: Serve Zone 2: Cellar	Zone 1: Serve Zone 2: Cellar				
Finish	Black glass	Black glass	Stainless steel	Stainless steel	Black glass	Stainless steel	Black glass
Temperature zones	1	1	1	1	1 °C	2	2
Temperature ranges (°C)	6°C to 18°C	Zone 1: 6°C-12°C Zone 2: 12°C-18°C	Zone 1: 6°C-12°C Zone 2: 12°C-18°C				
Shelves	5 full, 1 half	3 full, 1 half	3 full, 1 half	4 full, 1 half	4 full, 1 drawer	3 full, 1 half	3 full, 1 half
Shelving material	Beech	Beech	Beech	Beech, SS front	Beech	Beech, SS front	Beech
Mood lighting	Crystal white LED	Crystal white LED					
Door type	Glass	Glass	Glass	Glass	Glass	Glass	Glass
Built-in or freestanding only	Both	Freestanding only	Freestanding only	Both	Both	Both	Both
Stabilised temperature control	✓	✓	✓	✓	✓	✓	✓
Dark storage area <sup>2</sup>	✓	✓	✓	✓	✓	✓	✓
Vibration reduction system	✓	✓	✓	✓	✓	✓	✓
Frequent air circulation	✓	✓	✓	✓	✓	✓	✓
Lock	✓		✓	✓	✓	✓	✓
Winter heating function						✓	✓
LED display panel	✓	✓	✓	✓	✓	✓	✓
Alarm (audible and visual)							
Alarm (visual only)				✓	✓	✓	✓
Energy efficient R600a gas	✓	✓	✓	✓	✓	✓	✓
Reversible door	✓	✓	✓	✓	✓	✓	✓
Dimensions (H x W x D) (mm)	820 x 295 x 575	830 x 493 x 577	830 x 493 x 588	820 x 595 x 563	820 x 595 x 563	820 x 595 x 563	820 x 595 x 563
Rear spacer³ (mm)	30	30	30	30	30	30	30
Front or rear venting	Front	NA	NA	Front	Front	Front	Front
Body colour	Black	Black	Black	Black	Black	Black	Black
Door supplied right or left hinged	RH	RH	RH	RH	RH	RH	RH
Weight (kg)	28	39	40	47	52	48	52
Electricity consumption4 (kWh/day)	1	1	1	1	1	1	1
Rated voltage (V)	220-240	220-240	220-240	220-240	220 - 240	220-240	220 - 240
Glazing and UV-treatment	Triple glazed, UV	Triple glazed, UV					

Note: While product specifications are accurate at the time of printing, changes and improvements can occur at any time

<sup>\*</sup> Max capacity, based on that achieved in our testing using standard 750ml Bordeaux style wine bottles or 330ml beer bottles

<sup>1</sup> When set at 12 - 14° celsius

<sup>2</sup> Dark interiors and tinted glass

<sup>3</sup> Refer to install specs available at vintec.com

<sup>4</sup> Actual energy consumption will depend on the ambient temperature, the set temperature and how often the door is opened

Vintec Collection

Technical Guidelines

#### Tall Wine Cellars

	VWS130SSB	VWS170SSB	V190SG2E-BK	VWM148SBA	VWM198SBA	VWM198PBA	VWM306SBA	<b>VWM306PBA</b>
Bottle capacity*	130	170	198	148	198	126	306	180
Primary function	Cellar red & white	Cellar red & white	Serve all	Serve all	Serve all	Serve all	Serve all	Serve all
Alternate function	Serve red or white	Serve red or white	Cellar red & white	Cellar red & white	Cellar red & white	Cellar red & white	Cellar red & white	Cellar red & white
Finish	Stainless steel	Stainless steel	Black glass	Black glass	Black glass	Black glass	Black glass	Black glass
Temperature zones	1	1	1 or multi	1 or multi	1 or multi	1 or multi	1 or multi	1 or multi
Temperature ranges (°C)	6 to 18	6 to 18	6 to 22	6 to 22	5 to 20	5 to 20	5 to 20	5 to 20
Shelves	10 sliding, 1 half	14 sliding, 1 half	4 Full adjustable, 1 display, 1 ¾ shelf	3 Full adjustable, 1 display, 1 ¾ shelf	4 Full adjustable, 1 display shelf, 1 ¾ shelf	7 Full on telescopic slides, 1 full fixed, 1 display shelf, 1 3/4 shelf	6 Full adjustable	11 Full on telescopic slides, 1 full fixed
Shelving material	Beechwood, SS front	Beechwood, SS front	American Oak	American Oak	American Oak, Alum front	American Oak, Alum front	American Oak, Alum front	American Oak, Alum front
Mood lighting	Blue LED	Blue LED	Crystal white LED	Crystal white LED	Crystal white LED	Crystal white LED	Crystal white LED	Crystal white LED
Door type	Glass	Glass	Glass	Glass	Glass	Glass	Glass	Glass
Built-in or freestanding only	Both	Both	Both	Both	Both	Both	Both	Both
Stabilised temperature control	✓	✓	✓	✓	✓	✓	✓	✓
Dark storage area <sup>2</sup>	✓	✓	✓	✓	✓	✓	✓	✓
Vibration reduction system	✓	✓	✓	✓	✓	✓	✓	✓
Frequent air circulation	✓	✓	✓	✓	✓	✓	✓	✓
Lock	✓	✓	✓	✓	✓	✓	✓	✓
Winter heating function	✓	✓	✓	✓	✓	✓	✓	✓
LED display panel	✓	✓	✓	✓	✓	✓	✓	✓
Alarm (audible and visual)			✓	✓	✓	✓	✓	✓
Alarm (visual only)	✓	✓						
Inverter compressor					✓	✓	✓	✓
Energy efficient R600a gas	✓	✓	✓	✓	✓	✓	✓	✓
Reversible door	✓	✓						
Display Shelf included			✓		✓	✓	✓	✓
Display shelves available for order			✓	✓	✓	✓	✓	✓
Dimensions (H x W x D) (mm)	1400 x 595 x 680	1770 x 595 x 680	1860 x 595 x 610	1550 x 595 x 610	1850 x 595 x 610	1850 x 595 x 610	1940 x 705 x 700	1940 x 705 x 700
Rear spacer³ (mm)	30	30	30	30	30	30	30	30
Front or rear venting	Front	Front	Rear	Rear	Rear	Rear		
Body colour	Black	Black	Black	Black	Black	Black	Black	Black
Door supplied right or left hinged	RH	RH	Specify	Specify	Specify	Specify	Specify	Specify
Weight (kg)	86	105	84	84	85	85	110	110
Electricity consumption4 (kWh/day)	1	1	ſ	1	1	1	1	1
Rated voltage (V)	220 - 240	220 - 240	220 - 240	220 - 240	220 - 240	220 - 240	220 - 240	220 - 240
Glazing and UV-treatment	Triple glazed, UV	Triple glazed, UV	Double glazed, UV	Double glazed, UV	Double glazed, UV	Double glazed, UV	Double glazed, UV	Double glazed, UV

Note: While product specifications are accurate at the time of publication, changes and improvements can occur at any time

<sup>\*</sup> Max capacity, based on that achieved in our testing using standard 750ml Bordeaux style wine bottles or 330ml beer bottles

<sup>1</sup> When set at 12 - 14° celsius

<sup>2</sup> Dark interiors and tinted glass

<sup>3</sup> Refer to install specifications available at vintec.com

<sup>4</sup> Actual energy consumption will depend on the ambient temperature, the set temperature and how often the door is opened

Vintec Collection Technical Guidelines

#### **Beverage Centres**

	VBSO2OSBB	VBS050SSB	V190BVC-BK	VBS050SBB
Bottle capacity*	48 (beer)	100 (beer)	260 (beer)	100 (beer)
Primary function	Serve beer & white	Serve beer & white	Serve beer & white	Serve beer & white
Alternate function	NA	NA	NA	NA
Finish	Black glass	Stainless steel	Black glass	Black glass
Temperature zones	1	1	1	1
Temperature ranges (°C)	2 to 10	2 to 10	2 to 10	2 to 10
Shelves	3 full	3 adjustable	6 adjustable	3 adjustable
Shelving material	Metallic, wood front	Metallic, SS front	Metallic	Metallic wood front
Mood lighting	Crystal white LED	Crystal white LED	Crystal white LED	Crystal white LED
Door type	Glass	Glass	Glass	Glass
Built-in or freestanding only	Both	Both	Both	Both
Stabilised temperature control	✓	✓	✓	✓
Dark storage area <sup>2</sup>	✓	✓	✓	✓
Vibration reduction system	✓	✓	✓	✓
Frequent air circulation	✓	✓	✓	✓
Lock	✓	✓	✓	✓
LED display panel	✓	✓	✓	✓
Alarm (audible and visual)			✓	
Alarm (visual only)				
Energy efficient R600a gas	✓	✓	✓	✓
Reversible door	✓	✓		✓
Dimensions (H x W x D) (mm)	820 x 295 x 575	820 x 595 x 563	1860 x 595 x 610	820 x 595 x 563
Rear spacer³ (mm)	30	30	30	30
Front or rear venting	Front	Front	Rear	Front
Body colour	Black	Black	Black	Black
Door supplied right or left hinged	RH	RH	Specify	RH
Weight (kg)	28	47	84	52
Electricity consumption4 (kWh/day)	1	1	1	ſ
Rated voltage (V)	220-240	220-240	220 - 240	220 - 240
Glazing and UV-treatment	Triple glazed, UV	Triple glazed, UV	Double glazed, UV	Triple glazed, UV

#### Walk-in Cellars

Bottle capacity*         600         1000           Primary function         Cellar red & white         Cellar red & white           Alternate function         NA         NA           Finish         Classic black         Classic black           Temperature zones         1         1         1           Temperature ranges (*C)         8 to 18         8 to 18         8 to 18           Shelvas         24 fixed         23 sliding           Shelving material         Wood         Wood           Mood lighting         Shelf-mounted LED display strips         Internal light           Dor type         Glass         Glass           Built-in or freestanding only         Both         Both           Stabilised temperature control         Y         Y           Stabilised temperature control         Y         Y           Stabilised temperature control         Y         Y           Vipartion reduction system         Y         Y           Frequent air circulation         Y         Y           Lock         Y         Y           Winter heating function         Y         Y           LED display panel         Y         Y           Dimensions (H x W x D) (mm) <t< th=""><th></th><th>CAVIVISION</th><th>ESPACE</th></t<>		CAVIVISION	ESPACE	
Alternate function         NA         NA           Finish         Classic black         Classic black           Temperature zones         1         1           Temperature ranges (*C)         8 to 18         8 to 18           Shelves         24 fixed         23 sliding           Shelving material         Wood         Wood           Mood lighting         Shelf-mounted LED display strips         Internal light           Door type         Glass         Glass           Built-in or freestanding only         Both         Both           Stabilised temperature control         ✓         ✓           Vibration reduction system         ✓         ✓           Yoir action reduction system         ✓         ✓           Frequent air circulation         ✓         ✓           Vinter heating function         ✓         ✓           LED display panel         ✓         ✓           Vinter heating function         Z050 x 1270 x 1170         2050 x 1870 x 1170           Front or rear venting         Front         Front           Body colour         Black         Black           Body colour         Black         Black           Body colour         Black         Black </th <th>Bottle capacity*</th> <th>600</th> <th>1000</th>	Bottle capacity*	600	1000	
Finish         Classic black         Classic black           Temperature zones         1         1           Temperature ranges (°C)         8 to 18         8 to 18           Shelves         24 fixed         23 sliding           Shelving material         Wood         Wood           Mood lighting         Shelf-mounted LED display strips         Internal light           Door type         Glass         Glass           Built-in or freestanding only         Both         Both           Stabilised temperature control         ✓         ✓           Vibration reduction system         ✓         ✓           Vibration reduction system         ✓         ✓           Frequent air circulation         ✓         ✓           Lock         ✓         ✓           Winter heating function         ✓         ✓           LED display panel         ✓         ✓           Dimensions (H x W x D) (mm)         2050 x 1270 x 1170         2050 x 1870 x 1170           Front or rear venting         Front         Front           Body colour         Black         Black           Door supplied right or left hinged         RH         RH           Weight (kg)         310         310 <th>Primary function</th> <th>Cellar red &amp; white</th> <th>Cellar red &amp; white</th>	Primary function	Cellar red & white	Cellar red & white	
Temperature zones         1         1           Temperature ranges (°C)         8 to 18         8 to 18           Shelves         24 fixed         23 sliding           Shelving material         Wood         Wood           Mood lighting         Shelf-mounted LED display strips         Internal light           Door type         Glass         Glass           Built-in or freestanding only         Both         Both           Stabilised temperature control         ✓         ✓           Dark storage area¹         ✓         ✓           Vibration reduction system         ✓         ✓           Frequent air circulation         ✓         ✓           Lock         ✓         ✓           Winter heating function         ✓         ✓           LED display panel         ✓         ✓           Dimensions (H x W x D) (mm)         2050 x 1270 x 1170         2050 x 1870 x 1170           Front         Front         Front           Body colour         Black         Black           Door supplied right or left hinged         RH         RH           Weight (kg)         310         310           Electricity consumption² (kWh/day)         2         3.5 - 4	Alternate function	NA	NA	
Temperature ranges (°C)         8 to 18         8 to 18           Shelves         24 fixed         23 sliding           Shelving material         Wood         Wood           Mood lighting         Shelf-mounted LED display strips         Internal light           Door type         Glass         Glass           Built-in or freestanding only         Both         Both           Stabilised temperature control         V         V           Dark storage area¹         V         V           Vibration reduction system         V         V           Frequent air circulation         V         V           Lock         V         V           Winter heating function         V         V           LED display panel         V         V           Dimensions (H x W x D) (mm)         2050 x 1270 x 1170         2050 x 1870 x 1170           Front or rear venting         Front         Front           Body colour         Black         Black           Body c	Finish	Classic black	Classic black	
Shelves     24 fixed     23 sliding       Shelving material     Wood     Wood       Mood lighting     Shelf-mounted LED display strips     Internal light       Door type     Glass     Glass       Built-in or freestanding only     Both     Both       Stabilised temperature control     V     V       Dark storage area¹     V     V       Vibration reduction system     V     V       Frequent air circulation     V     V       Lock     V     V       Winter heating function     V     V       LED display panel     V     V       Dimensions (H x W x D) (mm)     2050 x 1270 x 1170     2050 x 1870 x 1170       Front or rear venting     Front     Front       Body colour     Black     Black       Door supplied right or left hinged     RH     RH       Weight (kg)     310     310       Electricity consumption² (kWh/day)     2     3.5 - 4       Read voltage (V)     220 - 240     220 - 240	Temperature zones	1	1	
Shelving material     Wood     Wood       Mood lighting     Shelf-mounted LED display strips     Internal light       Door type     Glass     Glass       Built-in or freestanding only     Both     Both       Stabilised temperature control     ✓     ✓       Dark storage area¹     ✓     ✓       Vibration reduction system     ✓     ✓       Frequent air circulation     ✓     ✓       Lock     ✓     ✓       Winter heating function     ✓     ✓       LED display panel     ✓     ✓       Dimensions (H x W x D) (mm)     2050 x 1270 x 1170     2050 x 1870 x 1170       Front or rear venting     Front     Front       Body colour     Black     Black       Door supplied right or left hinged     RH     RH       Weight (kg)     310     310       Electricity consumption² (kWh/day)     2     3.5 - 4       Red voltage (V)     220 - 240     220 - 240	Temperature ranges (°C)	8 to 18	8 to 18	
Mood lighting     Shelf-mounted LED display strips     Internal light       Door type     Glass     Glass       Built-in or freestanding only     Both     Both       Stabilised temperature control     ✓     ✓       Dark storage area¹     ✓     ✓       Vibration reduction system     ✓     ✓       Frequent air circulation     ✓     ✓       Lock     ✓     ✓       Winter heating function     ✓     ✓       LED display panel     ✓     ✓       Dimensions (H x W x D) (mm)     2050 x 1270 x 1170     2050 x 1870 x 1170       Front or rear venting     Front     Front       Body colour     Black     Black       Door supplied right or left hinged     RH     RH       Weight (kg)     310     310       Electricity consumption² (kWh/day)     2     3.5 - 4       Rated voltage (V)     220 - 240     220 - 240	Shelves	24 fixed	23 sliding	
Mood lighting     LED display strips     Internal light       Door type     Glass     Glass       Built-in or freestanding only     Both     Both       Stabilised temperature control     ✓     ✓       Dark storage area¹     ✓     ✓       Vibration reduction system     ✓     ✓       Frequent air circulation     ✓     ✓       Lock     ✓     ✓       Winter heating function     ✓     ✓       LED display panel     ✓     ✓       Dimensions (H x W x D) (mm)     2050 x 1270 x 1170     2050 x 1870 x 1170       Front or rear venting     Front     Front       Body colour     Black     Black       Door supplied right or left hinged     RH     RH       Weight (kg)     310     310       Electricity consumption² (kWh/day)     2     3.5 - 4       Rated voltage (V)     220 - 240     220 - 240	Shelving material	Wood	Wood	
Built-in or freestanding only  Both  Stabilised temperature control  Oark storage area¹  Vibration reduction system  Frequent air circulation  Lock  Winter heating function  LED display panel  Dimensions (H x W x D) (mm)  Front or rear venting  Body colour  Black  Door supplied right or left hinged  RH  Weight (kg)  Electricity consumption² (kWh/day)  Rated voltage (V)  Body  Poly  Body  Both  Poly  Pront  Pront  Pront  Pront  Pront  Pront  Pront  Black  Black  Black  Black  Black  Door supplied right or left hinged  RH  RH  Weight (kg)  Black  Black  Door supplied right or left hinged  RH  RH  Red  Weight (kg)  Black  Black  Door supplied right or left hinged  RH  Red  Red  Red  Red  Red  Red  Re	Mood lighting		Internal light	
Stabilised temperature control  Dark storage area¹  Vibration reduction system  Frequent air circulation  Lock  Winter heating function  LED display panel  Dimensions (H x W x D) (mm)  Pront or rear venting  Body colour  Black  Door supplied right or left hinged  RH  Weight (kg)  Black  Rated voltage (V)  Vibration v. V.  V.  V.  V.  V.  V.  V.  V.  V.  V.	Door type	Glass	Glass	
Dark storage area¹         ✓         ✓           Vibration reduction system         ✓         ✓           Frequent air circulation         ✓         ✓           Lock         ✓         ✓           Winter heating function         ✓         ✓           LED display panel         ✓         ✓           Dimensions (H x W x D) (mm)         2050 x 1270 x 1170         2050 x 1870 x 1170           Front or rear venting         Front         Front           Body colour         Black         Black           Door supplied right or left hinged         RH         RH           Weight (kg)         310         310           Electricity consumption² (kWh/day)         2         3.5 - 4           Rated voltage (V)         220 - 240         220 - 240	Built-in or freestanding only	Both	Both	
Vibration reduction system         ✓         ✓           Frequent air circulation         ✓         ✓           Lock         ✓         ✓           Winter heating function         ✓         ✓           LED display panel         ✓         ✓           Dimensions (H x W x D) (mm)         2050 x 1270 x 1170         2050 x 1870 x 1170           Front or rear venting         Front         Front           Body colour         Black         Black           Door supplied right or left hinged         RH         RH           Weight (kg)         310         310           Electricity consumption² (kWh/day)         2         3.5 - 4           Rated voltage (V)         220 - 240         220 - 240	Stabilised temperature control	✓	✓	
Frequent air circulation         ✓         ✓           Lock         ✓         ✓           Winter heating function         ✓         ✓           LED display panel         ✓         ✓           Dimensions (H x W x D) (mm)         2050 x 1270 x 1170         2050 x 1870 x 1170           Front or rear venting         Front         Front           Body colour         Black         Black           Door supplied right or left hinged         RH         RH           Weight (kg)         310         310           Electricity consumption² (kWh/day)         2         3.5 - 4           Rated voltage (V)         220 - 240         220 - 240	Dark storage area¹	✓	✓	
Lock         ✓         ✓           Winter heating function         ✓         ✓           LED display panel         ✓         ✓           Dimensions (H x W x D) (mm)         2050 x 1270 x 1170         2050 x 1870 x 1170           Front or rear venting         Front         Front           Body colour         Black         Black           Door supplied right or left hinged         RH         RH           Weight (kg)         310         310           Electricity consumption² (kWh/day)         2         3.5 - 4           Rated voltage (V)         220 - 240         220 - 240	Vibration reduction system	✓	✓	
Winter heating function  LED display panel  V  Dimensions (H x W x D) (mm)  Front or rear venting  Body colour  Black  Black  Door supplied right or left hinged  RH  Weight (kg)  Black  Black  RH  Weight (kg)  2050 x 1270 x 1170  Front  Front  Front  RH  RH  RH  RH  Weight (kg)  310  310  Electricity consumption² (kWh/day)  2  3.5 - 4  Rated voltage (V)  220 - 240	Frequent air circulation	✓	✓	
LED display panel         ✓         ✓           Dimensions (H x W x D) (mm)         2050 x 1270 x 1170         2050 x 1870 x 1170           Front or rear venting         Front         Front           Body colour         Black         Black           Door supplied right or left hinged         RH         RH           Weight (kg)         310         310           Electricity consumption² (kWh/day)         2         3.5 - 4           Rated voltage (V)         220 - 240         220 - 240	Lock	✓	✓	
Dimensions (H x W x D) (mm)         2050 x 1270 x 1170         2050 x 1870 x 1170           Front or rear venting         Front         Front           Body colour         Black         Black           Door supplied right or left hinged         RH         RH           Weight (kg)         310         310           Electricity consumption² (kWh/day)         2         3.5 - 4           Rated voltage (V)         220 - 240         220 - 240	Winter heating function		✓	
Front or rear venting  Body colour  Black  Black  Black  Door supplied right or left hinged  RH  Weight (kg)  310  310  Electricity consumption² (kWh/day)  2  3.5 - 4  Rated voltage (V)  220 - 240	LED display panel	✓	✓	
Body colourBlackBlackDoor supplied right or left hingedRHRHWeight (kg)310310Electricity consumption² (kWh/day)23.5 - 4Rated voltage (V)220 - 240220 - 240	Dimensions (H x W x D) (mm)	2050 x 1270 x 1170	2050 x 1870 x 1170	
Door supplied right or left hinged         RH         RH           Weight (kg)         310         310           Electricity consumption² (kWh/day)         2         3.5 - 4           Rated voltage (V)         220 - 240         220 - 240	Front or rear venting	Front	Front	
Weight (kg)         310         310           Electricity consumption² (kWh/day)         2         3.5 - 4           Rated voltage (V)         220 - 240         220 - 240	Body colour	Black	Black	
Electricity consumption² (kWh/day)         2         3.5 - 4           Rated voltage (V)         220 - 240         220 - 240	Door supplied right or left hinged	RH	RH	
<b>Rated voltage (V)</b> 220 - 240 220 - 240	Weight (kg)	310	310	
	Electricity consumption <sup>2</sup> (kWh/day)	2	3.5 - 4	
Glazing and UV-treatment Double glazed, UV Double glazed, UV	Rated voltage (V)	220 - 240	220 - 240	
	Glazing and UV-treatment	Double glazed, UV	Double glazed, UV	

Note: While product specifications are accurate at the time of printing, changes and improvements can occur at any time

Note: While product specifications are accurate at the time of printing, changes and improvements can occur at any time

 $<sup>{}^{\</sup>star}\,\text{Max capacity, based on that achieved in our testing using standard 750ml Bordeaux style wine bottles}$ 

<sup>1</sup> When set at 12 - 14° celsius

<sup>2</sup> Dark interiors and tinted glass

<sup>3</sup> Refer to install specs available at vintec.com

<sup>4</sup> Actual energy consumption will depend on the ambient temperature, the set temperature and how often the door is opened

<sup>\*</sup> Max capacity, based on that achieved in our testing using standard 750ml Bordeaux style wine bottles or 330ml beer bottles

<sup>1</sup> Dark interiors and tinted glass

<sup>2</sup> Actual energy consumption will depend on the ambient temperature, the set temperature and how often the door is opened



